

UBAM - GLOBAL HIGH YIELD SOLUTION

Monthly Institutional Factsheet | 27.03.2024

Marketing communication for Professional Investors in Switzerland or Professional Investors as defined by the relevant laws, Fund classification under the Sustainable Financial Disclosure Regulation (SFDR): Article 8

PERFORMANCE & KEY METRICS

PERFORMANCE	PERFORMANCE				
	Fund				
March 2024	1.22%				
YTD	2.84%				
1Y	14.59%				
3Y	16.95%				
5Y	27.21%				
10Y	65.02%				
Since inception*	129.20%				
2023	15.64%				
2022	-4.38%				
2021	4.06%				

10-YEAR TRACK RECORD * . -Fund 170 160 150 140 130 120 110 100 90 , JUL 5 Marin , jul 1 Nar 18 Nar.19 13 19 13 19 Nar-20 1404-20 1404-20 Maril 104.21 Wat 101-22 JU123 101-21 Mat-23 War-24 15 5 18 18 ~0 <u>م</u> 5 ~ _ეზ S. Mar Nat 404 404 404 404 * rehased at 100

ISIN : LU0569863243 (IC - Share USD)

NAV : 229.20 USD

Source: UBP: data as at 27.03.2024

Source: UBP; data as at 27.03.2024

Fund

AAA

BB-

1.4 5.5

49

31.5

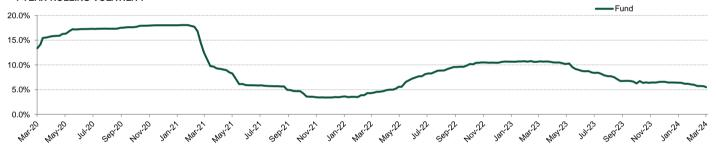
175 5.9



*Inception date : 03.12.2010

The fund is actively managed. Past performance is not a guide to current or future results. See the disclaimer at the end of this document.

1 YEAR-ROLLING VOLATILITY



KEY METRICS

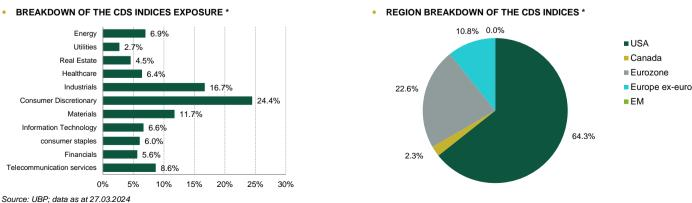
	Fund	
Modified duration, in years	1.1	Average rating (bond portfolio)
Yield, in %*	9.6	Average rating (CDS index)
High yield exposure, in %	104.9	Time to maturity (bond portfolio), in years
US HY exposure, in %	71.6	Time to maturity (CDS index), in years
Euro HY exposure, in %	33.3	Number of holdings (bond portfolio)
Credit spread, in bps	321	Top 10 holdings (bond portfolio), %
Size, in M USD	6,231.3	Number of HY constituents (CDS index)
Volatility (260 days), in %	5.3	Average coupon, in %
*Spread + 12-month expected roll-down + In	terest rate vield	

Spread + 12-month expected roll-down + interest rate y

Source: Bloomberg, UBP; data as at 27.03.2024

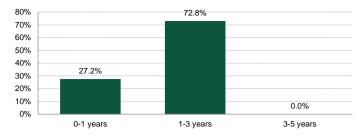
The CDS exposure neutral point: 100% high yield spread exposure with 67% US high yield CDS Index and 33% European high yield CDS Index.

PORTFOLIO BREAKDOWN



*The CDS exposure neutral point: 100% high yield spread exposure with 67% US high yield CDS Index and 33% European high yield CDS Index.

MATURITY BREAKDOWN OF THE BOND PORTFOLIO



Source: UBP; data as at 27.03.2024

TOP 10 HOLDINGS OF THE BOND PORTFOLIO*

Name	Weight	Coupon	Currency	Maturity
UNITED STATES TREASURY	3.4%	0.25%	USD	31/10/2025
UNITED STATES TREASURY	3.4%	0.25%	USD	30/09/2025
UNITED STATES TREASURY	3.2%	0.25%	USD	31/05/2025
UNITED STATES TREASURY	3.1%	0.63%	USD	15/10/2024
UNITED STATES TREASURY	3.1%	0.75%	USD	15/11/2024
UNITED STATES TREASURY	3.1%	1.13%	USD	15/01/2025
UNITED STATES TREASURY	3.1%	0.50%	USD	31/03/2025
UNITED STATES TREASURY	3.1%	0.38%	USD	30/04/2025
UNITED STATES TREASURY	3.0%	0.38%	USD	30/11/2025
UNITED STATES TREASURY	3.0%	1.13%	USD	28/02/2025

Total

31.5%

*Only bonds, not including High Yield CDS indices

Source: UBP; data as at 27.03.2024

PERFORMANCE CONTRIBUTION*

Period	Total return before fees	Credit: carry	Credit: spread	Total credit**	Interest rate	Active management
MTD	127	32	61	93	37	-3
YTD	297	110	94	203	67	26

Source: UBP; data as at 27.03.2024

*in bps

** Total credit= credit: carry+ credit: spread

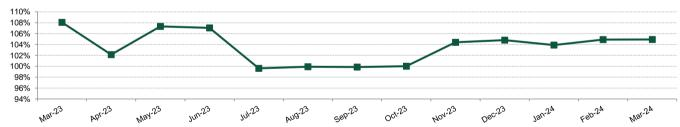
Past performance is not a guide to current or future results. See the disclaimer at the end of this document.

HISTORICAL ANALYSIS

PORTFOLIO DATA							
	Mar-24	Feb-24	Jan-24	Dec-23	Nov-23	Oct-23	Sep-23
Yield	9.6%	9.7%	9.4%	9.1%	9.8%	11.3%	11.1%
Modified Duration	1.1	0.8	1.3	1.5	1.9	1.7	1.8

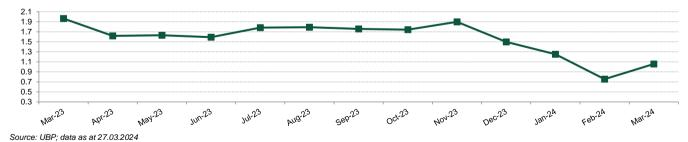
CREDIT EXPOSURE

_

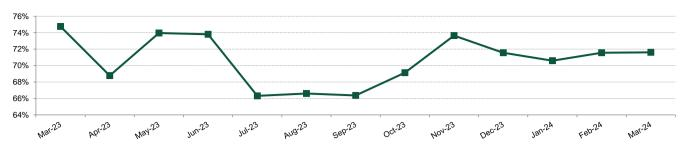


Source: UBP; data as at 27.03.2024



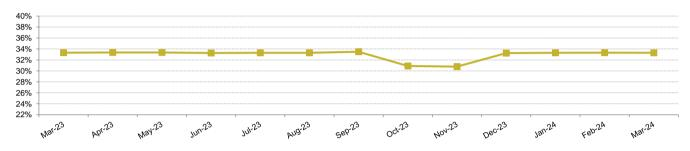


US HIGH YIELD EXPOSURE



Source: UBP; data as at 27.03.2024

• EUROPE HIGH YIELD EXPOSURE



Source: UBP; data as at 27.03.2024

ESG SECTION

	Fund	
ESG Quality Score	6.3	
Environmental	6.0	
Social	7.2	
Governance	6.7	
ESG Rating	Α	

Source: @2024 MSCI ESG Research LLC – Reproduced by permission; data as at 27.03.2024 ESG Quality Score /10

	Fund	
Weight Average Carbon Intensity*	2.4	
Weighted Average Carbon Intensity Coverage	11.0%	
Weight Average GHG Intensity**	236.3	
Weighted Average GHG Intensity Coverage	81.2%	

Source: @2024 MSCI ESG Research LLC – Reproduced by permission; data as at 27.03.2024 *(tons CO2e/\$M Sales) - Corporate issuers

**(tons CO2e/\$M GDP) - Sovereign issuers

Source: @2024 MSCI ESG Research LLC - Reproduced by permission; data as at 27.03.2024

Although UBP SA's information providers, including without limitation, MSCI ESG Research LLC and its affiliates (the "ESG Parties"), obtain information from sources they consider reliable, none of the ESG Parties warrants or guarantees the originality, accuracy and/or completeness of any data herein. None of the ESG Parties makes any express or implied warranties of any kind, and the ESG Parties hereby expressly disclaim all warranties of merchantability and fitness for a particular purpose, with respect to any data herein. None of the ESG Parties herein. None of the ESG Parties herein. None of the ESG Parties herein all warranties of merchantability and fitness for a particular purpose, with respect to any data herein. None of the ESG Parties have any liability for any errors or omissions in connection with any data herein. Further, without limiting any of the foregoing, in no event shall any of the ESG Parties have any liability for any direct, indirect, special, punitive, consequential or any other damages (including lost profits) even if notified of the possibility of such damages.

APPENDIX

ESG Rating

The ESG Rating is derived from ESG Quality Score. The score is mapped to a seven-letter scale: best (AAA) to worst (CCC). The ESG Quality Score is mapped to a Letter Rating as follows: [8.6,10] -> AA; [7.1, 8.6] -> AA; [5.7, 7.1] -> A; [4.3, 5.7] -> BBB; [2.9, 4.3] -> BB; [1.4, 2.9] -> B, [0; 1.4] -> CCC.

• ESG Quality Score

The ESG Quality Score represents either the ESG Ratings Final Industry-Adjusted Score or Government Adjusted ESG Score of the issuer. ESG Ratings indicate how well an issuer manages its most material ESG risks relative to sector peers. Government Ratings indicates overall environmental, social, and governance (ESG) performance of a region. While the three underlying scores (Environmental, Social, Governance) are absolute scores, the ESG Quality Score is relative to industry/regional peers and thus cannot be easily deducted from the three underlying scores.

• Environmental Score

The ESG Environmental Score represents either the Intangible Value Assessment (IVA) Environmental Pillar Score or Government Rating Environmental Pillar Score of the issuer. The score indicates how well an issuer manages its environmental issues. Score ranges from 0-10. The Environmental Pillar Score represents the weighted average of all Key Issues that fall under the Environment Pillar.

• Social Score

The ESG Social Score represents either the Intangible Value Assessment (IVA) Social Pillar Score or Government Rating Social Pillar Score of the issuer. The score indicates how well an issuer manages its social issues. Score ranges from 0-10. The Social Pillar Score represents the weighted average of all Key Issues that fall under the Social Pillar.

Governance Score

The ESG Governance Score represents either the Intangible Value Assessment (IVA) Governance Pillar Score or Government Rating Governance Pillar Score of the issuer. The score indicates how well an issuer manages its governance issues. Score ranges from 0-10. The Governance Pillar Score represents the weighted average of all Key Issues that fall under the Governance Pillar.

GENERAL INFORMATION

Name	UBAM - Global High Yield Solution	Applicable Management fee ¹	AC USD: 0.40% IC USD: 0.25% UC USD: 0.25%
Legal form	Sub-fund of UBAM, Luxembourg Domiciled SICAV, UCITS	Registered Countries ²	AT, CH, DE, DK, ES, FI, FR, IT, LU, NL, NO, SE, UK, AE, CL, KR, SG,
Base Currency	USD	ISIN	AC USD: LU0569862351 IC USD: LU0569863243 UC USD: LU0862302089
Currency Hedged Share Classes	AUD, CHF, CNH, EUR, GBP, HKD, ILS, NOK, SEK, SGD	Bloomberg Ticker	AC USD: UBGACUS LX IC USD: UBGICUS LX
Cut-off time	13:00 (LU time)	Investment Manager	Union Bancaire Privée, UBP SA
Inception date	03/12/2010	Depositary Bank	BNP Paribas S.A. Luxembourg Branch
Minimum Investment	None	Administrator	CACEIS Bank, Luxembourg Branch
Liquidity	Daily		

1 Main share classes mentioned. Other share classes are available. I: Institutional share class. U: RDR compliant share class. C: Capitalisation share class

² We remind you that depending on the country, certain share classes may or may not be registered. Please inform yourself about them before any subscription.

Subscriptions to shares of the Fund can only be made on the basis of the current Key Investor Information Document (KIID), the full prospectus of the Fund, accompanied by the latest available audited annual report and the latest semi-annual report, if published thereafter and available from the fund's headquarters, the general distributor (Union Bancaire Privée, UBP SA, Geneva), or from the local representative for their country

DISCLAIMER

This is a marketing document and is intended for informational and/or marketing purposes only. It is intended to be used only by the person(5) to whom it was delivered. It may not be reproduced (in whole or in part) or delivered, given, sent or in only to persons who are Professional Clients in Switzerland or Professional Clients or an equivalent category of investor as delined by the relevant laws (all such persons together being referred to as "Relevant Persons."). This document is for distribution publication, or use, in whole or in part, in any jurisdiction where such distribution, publication, or use, in whole or in part, in any jurisdiction where such distribution, publication, or use, in whole or in part, in any jurisdiction where such distribution, publication, or use, in whole or in part, in any jurisdiction where such distribution, publication, or use, in whole or in part, in any jurisdiction where such distribution, publication, or use, in whole or in part, in any jurisdiction where such distribution, publication, or use, in whole or in part, in any jurisdiction where such distribution publication, or use, in whole or in part, in any jurisdiction where such distribution publication, or use, in whole or in part, in any jurisdiction where such distribution is subject to have distributed in the United States of America and/or to Desons (include) analysis. Reasonable efforts have been made to representations, provides no warranty and gives no undertaking, express or implied, regarding any of the information noriscinate herein, nor does it accept any liability whatsever for any vers, omnison or missatements. The information contained herein in sto accurate length or a source accept any persons endial expersons included in this document in stores commissions, and expresses charged on issuence and releaned by sterements, on any give to as a set any cancel to as a series of current expectations and assumption switch may not eventuel. The accurate performance is an advant the experson of indicate analyses and

Pursuant to Regulation (EU) 2019/2088 of the European Parliament and of the Council of 27 November 2019 on sustainability-related disclosures in the financial services sector (the "Disclosures Regulation" or "SFDR"), funds are required to make certain Pursuant to Regulation (EU) 2019/2088 of the European Parliament and of the Council of 27 November 2019 on sustainability-related disclosures in the financial services sector (the "Disclosures Regulation" or "SFDR"). funds are required to make certain disclosures. Funds falling under the scope of Article 6 of the SFDR are those which have been deemed not to pursue an investment approach that explicitly promotes environmental or social characteristics or has sustainability. The disclosures in the financial services sector (the "Disclosures Regulation" or "SFDR"). funds are required to make certain disclosures. Funds falling under the SFDR are those which have been deemed not to pursue an investment approach that explicitly promotes environmental or social characteristics or has sustainability risks at further fund's prospectus. Funds falling under the scope of Article 8 or 9 of the SFDR are those subject to sustainability risks and principal adverse impacts (PAIs) as stipulated in the SFDR are those subject to sustainability is available on https://www.ubp.com/en/investment.experlise/responsible-investment. UBP relises on information and data collected from third-party ESG Parties SP arties a proven to percess for selecting ESG Parties, this data many prove to be incomplete. UBP's processes and proprietary ESG methodology may not necessarily appropriately capture ESG firsts. Indeed, to date reliated to a sustainability risks and rind rule test SG parties obtain information on ESG factors is based on historical data tath and not reflect the future ESG parties of the investments. None of the ESG Parties shall accept any liability for any errors or ormissions in connection with any data herein. None of the ESG Parties shall accept any liability for any errors or ormissions in connection with any data herein. None of the ESG Parties shall accept any liability for any errors or ormissions in connection with any data herein. Such as the future of the adverse and proprietary ESG Parties accept any liability for any dri

Any subscriptions not based on the funds' latest prospectuses, KIDs or KIIDs (as appropriate), annual or semi-annual reports or other relevant legal documents (the "Funds' Legal Documents") shall not be acceptable. The KIDis also available in the local language of each country where the share class is registered and available on UBP Website: <u>https://www.ubp.com/en/funds.html</u>. The Funds' Legal Documents may be obtained free of charge from Union Bancaire Privée, UBP SA, 96-98 rue du Rhône, P.O. Box 1320, 1211 Geneva 1, Switzerland (UBP), from UBP Asset Management (Europe) SA, 287–289 route drivant, 147 durant Duty of Luxembourg, and from Union Bancaire Gerstino Institutionnelle (France) SAS, 116 avenue des Champs-Elysées, 75008 Paris, France. The English version of the prospectus of the Fund as well as a summary of investor rights associated with an investment in the Fund are available on <u>www.ubp.com</u>. The fund's management company may decide to terminate or cause to terminate the arrangements made for the marketing of its collective investment undertakings in accordance with Article 93a of Directive 2009/65/EC. The Swiss representative and paying agent of the foreign funds mentioned herein is UBP. The Funds' Legal Documents may be obtained free of charge from UBP, as indicated above.

This content is being made available in the following countries:

Switzerland: UBP is authorised and regulated in Switzerland by the Swiss Financial Market Supervisory Authority (FINMA). The head office is Union Bancaire Privée, UBP SA, 96-98 rue du Rhône, P.O. Box 1320, 1211 Geneva 1, Switzerland. ubp@ubp.com | www.ubp.com

United Kingdom: UBP is authorised in the United Kingdom by the Prudential Regulation Authority (PRA) and is subject to regulation by the Financial Conduct Authority (FCA) and limited regulation by the PRA.

France: Sales and distribution are carried out by Union Bancaire Gestion Institutionnelle (France) SAS, a management company licensed by the French Autorité des Marchés Financiers, - licence n° AMF GP98041; 116, av. des Champs Elysées I 75008 Paris, France T +33 1 75 77 80 80 Fax +33 1 44 50 16 19 www.ubpamfrance.com

Luxembourg: through UBP Asset Management (Europe) S.A., a Management Company authorised under Chapter 15 of the Law of 17 December 2010 relating toundertakings for collective investment (the "2010 Law") and an Alternative Investment Fund Manager authorised under the Law of 12 July 2013 (the "AIFM Law"), which manages undertakings for collective investment subject to Part I of the 2010 law and other types of funds which qualify as alternative investment funds. 287-289, route P.O. Box 79 1150 Luxembourg T +352 228 007-1 F +352 228 007 221. d'Arlon

Hong Kong: UBP Asset Management Asia Limited (CE No.: AOB278) is licensed with the Securities and Futures Commission to carry on Type 1 – Dealing in Securities, Type 4 – Advising on Securities and Type 9 – Asset Management regulated activities. The document is intended only for institutional or Corporate Professional Investor and not for public distribution. The contents of this document have not been reviewed by the Securities and Futures Commission in Hong Kong. Investment involves risks, Par performance is not indicative of future performance. Investors should refer to the fund prospectus for further details, including the product features and risk factors. The document and any attachments/links contained in this document are for general information on only and are not advice. The information does not take into account your specific investment objectives, financial situation and investment needs and is not designed as a substitute for professional advice. You should seek independent professional advice regarding the suitability of an investment product, taking into account your specific investment objectives, financial situation and investment needs before making an investment. The contents of this document and any attachments/links contained in this document have been prepared in good faith. UBP Asset Management Asia Limited (UBP AM Asia) and all of its affiliates accept no isolating any errors or omissions. Please note that the information may also have become outdated since its publication. UBP AM Asia makes no representation that such information is accurate, reliable or complete. In particular, any information sour ced from third parties is not necessarily endorsed by UBP AM Asia, and UBP AM Asia has not checked the accuracy or completeness of such third-party information. risks Pas

Singapore: This document is intended only for accredited investors and institutional investors as defined under the Securities and Futues Act (Cap. 289 of Singapore) ("SFA"). Persons other than accredited investors or institutional investors (as defined in the SFA) are not the intended recipients of this document and must not act upon or rely upon any of the information in this document. The financial products or services to which this material relates will only be made available to clients who are accredited investors or institutional investors under the SFA. This document tands on the tregisters of this document and must not act upon or rely upon any of the information in this document. The financial products or services to which this material incommetion with the first or subject of an invitation for subscription or purchase, whether directly or indirectly, to persons in Singapore (Cap. 289) of Singapore (SFA,) (iii) to elevant persons pursuant to Section 275(1) or 305(1) or 305(2) of the SFA, and in accordance with the conditions specified in Section 275 or 305 of the SFA, or (iii) otherwise pursuant to, and in accordance with the conditions of, any other applicable provision of the SFA. This advertisement has not been reviewed by the Monetary Authority of Singapore